

Performance report | 30 November 2023 4D Global Infrastructure Fund (AUD Hedged)

Overview

4D Infrastructure is a boutique asset manager investing in listed infrastructure companies across all four corners of the globe. Our investment objective is to identify quality infrastructure companies that are trading below fair value and have sustainable, growing earnings combined with sustainable, growing dividends. The 4D Global Infrastructure Fund (AUD Hedged) aims to outperform the OECD G7 Inflation Index + 5.5% p.a. over the medium to long term (before fees) while mitigating the impact of currency by hedging foreign currency exposure.

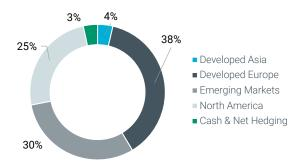
Net returns

	1 mth	3 mths	6 mths	1 year	3 years p.a.	Since inception ² p.a.
Fund	10.01%	3.09 %	2.02%	5.12%		0.62%
Benchmark ¹	0.87%	2.22%	4.84%	9.78%		10.54%
Value added	9.15%	0.87%	-2.83%	-4.66%		-9.92%
FTSE Global Core Infra 50/50 Total Return Index (AUD) ³	6.38%	0.68%	-0.91%	-6.63%		-9.85%
S&P Global Infra. Net AUD Index ⁴	7.49%	0.38%	-0.34%	-3.02%		-4.33%

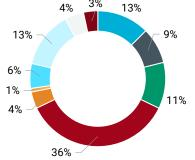
Performance figures are net of fees and expenses.

Value added' calculation does not use rounded performance figures. Past performance is not indicative of future performance.

Regional breakdown



Sector breakdown



- Airports
- Communications
- Diversified
- Electric & Gas Utilities
- Pipelines
- Ports
- Rail
- Toll Roads
- Water
- Cash & Net Hedging

Top 10 positions

Stock	End weight %
Cellnex	6.60
Iberdrola	4.93
Sempra Energy	4.90
Williams	3.98
Jasa Marga	3.88
Transurban	3.65
Ferrovial	3.58
AENA	3.45
Getlink	3.45
Fraport	3.40
Total	41.81

AND REPORTED

A Bennelong boutique

Portfolio performance review

The 4D Global Infrastructure Fund (Hedged) was up 10.01% net in November 2023, out-performing the benchmark's return of 0.87% (by 9.15%) and out-performing the FTSE 50/50 Infrastructure Index which was up 6.38%.

The strongest performer for November was European tower operator, Cellnex up 26.6%. Cellnex has been oversold on near term leverage concerns. With inflation prints lower and expectations of rate cuts into 2024, coupled with company news of expected asset sales supporting a potential investment grade rating earlier than guidance, the stock found some support. It remains very attractively valued at these levels.

The weakest performer in November was Chinese gas distributor, ENN Energy, down 8.3% as ongoing concerns around the property sector in China pressured gas names. Gas operators earn high margins on property connections and with new builds very limited in a stretched property sector, near term earnings are under pressure. However, the stock prices have more than priced in this near/ medium term concern and ENN is looking cheap on a fundamental basis.

Markets remain volatile on the outlook for inflation, interest rates and economic growth. Most developed market Central Banks are getting close to peak policy rates, with some expectations that rates will be higher for longer, in an effort to get core inflation back to within target bands over a sustained period. The current share price volatility ignores the fact that listed infrastructure, as an asset class, can fundamentally do well in this environment, with explicit or implicit inflation hedges and long-term predictable earnings profiles underpinned by contract or regulation. However, should Central Banks overshoot with associated demand destruction, the asset class can also be positioned to capitalise on this.

Month in review

November saw a marked turnaround from the last 3 months of increasing long bond yields and drawdowns in risk assets, as the US ten years rose from 3.95% at the end of July to peak at 5% in October. MSCI World (Local) jumped 8.3% in November, its best month since November 2020, and US ten year bonds rallied with yields ending the month 60bps lower at 4.32%.

Much of the rise in bond yields over the last 3 months has been attributed to the "higher for longer" argument, driven by stronger than expected US economic data ("good news is bad news"), persistent inflation and increased Treasury issuances in 2024. November saw some data points showing a cooling US economic picture and labour market ("bad news is good news"), as well as inflation surprising to the downside and a step down in Q4 bond issuance guidance. All in all, these proved to be the catalyst for the market calling a peak in interest rates.

On the economic front, US data came in mostly softer. Non Farm Payrolls in October were 150k vs 180k expected and 336k in September, with prior month gains also revised lower. Current growth in the US is tracking at 1.2% annualised for Q4, down from 5.2% in Q323. The Institute of Supply Management (ISM) data for Manufacturing and Services were both weaker than expected, at 46.7 (v 49 expected) and 51.8 (v 53 expected). Retail sales also showed slowing, with core sales +0.2% vs 0.6% in September.

US inflation surprised to the downside, with Core CPI +0.2% MoM in October vs 0.3% consensus and 0.3% in September. Shelter inflation remains the biggest contributor to overall CPI, but there was a notable stepdown in the pace of monthly increases in October.

In Europe, inflation data cooled to the lowest level in two years. Core CPI was +0.1% MoM and 4.2% YoY, but most importantly now on a 6 month annualised rate below 3%. As can be seen below, the disinflation trends have been rapid and ahead of most Central Banker's schedules.

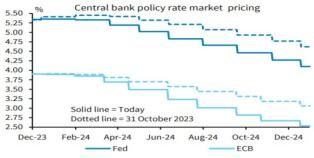
6 Month Annualised Core Inflation



(Source: National Australia Bank)

The softer economic data and lower CPI prints has moved market pricing for rate cuts next year, bringing forward the timing and magnitude of cuts for both the Fed and ECB. The market is now pricing in 114bps of Fed rate cuts and 75bps of ECB rate cuts by the end of 2024 – as seen below, both of these have moved markedly over the last month.

Fed & ECB market pricing changes for 2024 rate cuts



(Source: Barclays)

China saw weaker than expected exports, pointing to a softer global picture. However, better than expected imports gave hope of continuing domestic demand recovery. China's CPI fell back to deflation at -0.2% YoY in October due to a larger decline in food prices, whilst core prices were lower at 0.6% YoY. China's retail sales and industrial output rose more than expected, but fixed asset investment remained weak, dragged lower by property investment.

Despite the geopolitical instability in the Middle East, the softer global economic picture saw oil prices take a hit, sliding 6.2% in November to \$75.96, taking its two month drop to 15.4%.

Fund details

Feature	Information		
APIR code	BFL3306AU		
Investment manager	4D Infrastructure		
Portfolio manager	Sarah Shaw		
Reporting currency	A\$ Hedged		
Recommended investment period	Five years		
Cash limit	10%		
No. of securities	35		
Application/redemption price (AUD) ⁵	0.9938/0.9898		
Distribution frequency	Quarterly		
Management fees and costs ⁶	1.00% p.a. (including GST)		
Performance fee ⁷	10.25% p.a. (including GST)		
Buy/sell spread	+/- 0.20%		
Minimum investment (AUD)	25,000		

How to invest

The Fund is open to investors directly via the PDS (available on our <u>website</u>) or the following platforms. Visit <u>How to</u> <u>invest</u> to find out more.

Platforms

AMP North	Macquarie Wrap (IDPS,		
BT Asgard (Panorama)	Super)		
CFS (FirstWrap)	Netwealth (Super Service, Wrap Service)		
Dash			
Hub24 (Super, IDPS)	Praemium (Super, Wealth)		

Get in touch

- 4Dinfra.com
- 🔀 client.experience@bennelongfunds.com
- 📐 1800 895 388 (AU) or 0800 442 304 (NZ)

- 1 OECD G7 Inflation Index + 5.5%.
- 2 Inception date is 1 August 2022.
- 3 The reference index is the FTSE Global Core Infrastructure 50/50 Net Total Return in AUD. This is provided as an indictive comparison only and is not the Fund Benchmark.
- 4 The reference index is the S&P Global Infra AUD Net Total Return Index. This is provided as an indictive comparison only and is not the Fund Benchmark.
- 5 All unit prices carry a distribution entitlement.
- 6 Management fees and costs consist of annual management fee rate and capped recoverable expenses. For a detailed split of the fees and costs, please refer to the fund(s) PDS.
- 7 Performance fee is 10.25% (including GST net of reduced input tax credits) of any amount by which the investment return is greater than the return of the benchmark (OECD G7 inflation index + 5.5% per annum). All values are in Australian dollars.

This information is issued by Bennelong Funds Management Ltd (ABN 39 111 214 085, AFSL 296806) (BFML) in relation to the 4D Global Infrastructure Fund (AUD Hedged). The Fund is managed by 4D Infrastructure, a Bennelong boutique. This is general information only, and does not constitute financial, tax or legal advice or an offer or solicitation to subscribe for units in any fund of which BFML is the Trustee or Responsible Entity (Bennelong Fund). This information has been prepared without taking account of your objectives, financial situation or needs. Before acting on the information or deciding whether to acquire or hold a product, you should consider the appropriateness of the information based on your own objectives, financial situation or needs or consult a professional adviser. You should also consider the relevant Information Memorandum (IM) and or Product Disclosure Statement (PDS) which is available on the BFML website, bennelongfunds.com, or by phoning 1800 895 388 (AU) or 0800 442 304 (NZ). Information about the Target Market Determinations (TMDs) for the Bennelong Funds is available on the BFML website. BFML may receive management and or performance fees from the Bennelong Funds, details of which are also set out in the current IM and or PDS. BFML and the Bennelong Funds, their affiliates and associates accept no liability for any inaccurate, incomplete or omitted information of any kind or any losses caused by using this information. All investments carry risks. There can be no assurance that any Bennelong Fund will achieve its targeted rate of return and no guarantee against loss resulting from an investment in any Bennelong Fund. Past fund performance is not indicative of future performance. Information is current as at the date of this document. 4D Infrastructure Pty Ltd (ABN 26 604 979 259) is a Corporate Authorised Representative of BFML