

Performance report | 31 January 2024

4D Global Infrastructure Fund (AUD Hedged)

Overview

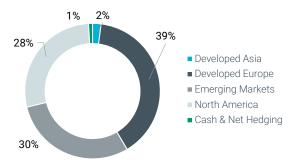
4D Infrastructure is a boutique asset manager investing in listed infrastructure companies across all four corners of the globe. Our investment objective is to identify quality infrastructure companies that are trading below fair value and have sustainable, growing earnings combined with sustainable, growing dividends. The 4D Global Infrastructure Fund (AUD Hedged) aims to outperform the OECD G7 Inflation Index + 5.5% p.a. over the medium to long term (before fees) while mitigating the impact of currency by hedging foreign currency exposure.

Net returns

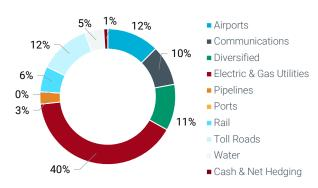
	1 mth	3 mths	6 mths	1 year	3 years p.a.	Since inception ² p.a.
Fund	-2.85%	10.78%	-1.27%	2.06%		1.02%
Benchmark ¹	0.52%	2.04%	4.10%	8.80%		10.14%
Value added	-3.37%	8.74%	-5.37%	-6.74%		-9.12%
FTSE Global Core Infra 50/50 Net Total Return Index (Hedged) ³	-1.79%	7.93%	-2.66%	-3.92%		-5.77%
S&P Global Infra. Net Total Return Index (Hedged) ⁴	-2.33%	8.09%	-2.82%	-2.76%		-2.54%

Performance figures are net of fees and expenses.

Regional breakdown



Sector breakdown



Top 10 positions

Stock	End weight %
Cellnex	6.60
Iberdrola	5.10
Sempra Energy	5.03
Jasa Marga	3.85
Fraport	3.54
Getlink	3.53
SSE	3.52
AENA	3.50
Ferrovial	3.49
American Water Works	3.48
Total	41.65



Value added' calculation does not use rounded performance figures. Past performance is not indicative of future performance.

Portfolio performance review

The 4D Global Infrastructure Fund (Hedged) was down 2.85% net in January 2024, under-performing the benchmark's return of 0.52% (by 3.37%) and the FTSE 50/50 Infrastructure Index which was down 1.79%.

The strongest performer for January was Spanish diversified group, Ferrovial up 7.2% for the month. Investors were optimistic ahead of its Capital Markets Day on 1st February and hopeful for news about the much anticipated US listing, targeted for Q1. While the CMD proved to be a little disappointing - more an information session than a strategic update, nothing derailed the story and the stock remains well supported.

The weakest performer in January was Chinese gas distributor, China Resources Gas down 13.7% as news around the Chinese property sector continues to disappoint. This is relevant for CRG's new connections and while an overhang has been more than priced in.

Markets remain volatile on the outlook for inflation, interest rates and economic growth. Most developed market Central Banks are at peak policy rates, with market expectations of aggressive rate cuts in 2024. Inflation continues to ease, but the delayed impact of high interest rates on economic growth is yet to fully be seen. There remains a fine balancing act between holding rates in restrictive territory too long and hitting activity – and loosening too quickly before inflation is sustainably within target ranges. Listed infrastructure, as an asset class, fundamentally can do well in either scenario - with explicit or implicit inflation hedges and long-term predictable earnings profiles underpinned by contract or regulation.

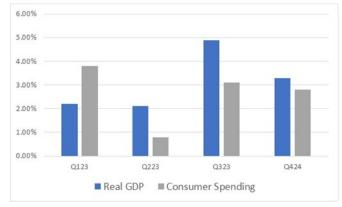
Month in review

Markets continued to grind higher in January, buoyed by continued strength in US economic data, with MSCI World (Local) up 1.23% in January, and the S&P 500 up 1.68% hitting all-time highs. Whilst bond yields ended flat for the month at 3.91% (US ten years), they had a 25bps intramonth range and continue to be volatile as the market digests both the timing of the first Fed rate cut and the magnitude of 2024 rate cuts.

US economic data continues to be robust and surprise to the upside. Retail sales (core control group) were very strong in December, rising 0.8% vs 0.2% consensus. The economy expanded more than expected, up 3.3% QoQ in Q4 vs 2% consensus and a very strong 4.9% Q3, boosted by a resilient consumer which grew at 2.8% and above trend. The Fed's preferred CPI reading, the core personal consumption expenditures (PCE) deflator, came in below expectations at 2.9% YoY in December, below 3% for the first time since March 2021.

In the UK, inflation surprised to the upside in December with core +5.1% YoY vs consensus of 4.9%, which pushed back the market's expectations for rate cuts this year.

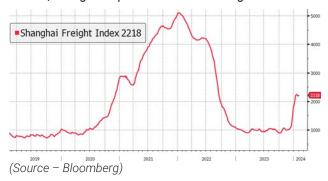
Chart 1; US GDP & Consumption



(Source - Bloomberg)

Geopolitics will continue to be a key market driver in 2024. In January we saw election results in Taiwan's presidential election which should lead to no major foreign policy changes with China, as the incumbent party stayed in power but lost their majority. Tensions also remain heightened in the Middle East with further attacks on shipping tankers in the Red Sea. This has led to a spike in global shipping rates, particularly from Asia to Europe – which have doubled this year but are still less than half of their Covid peaks. This has had a limited impact so far for global inflation, but impacts Europe more than the US and will become a bigger risk as elevated shipping rates drag on and are passed on to consumers.

Chart 1; Shanghai Export Containerised Freight Index



In Europe, Germany continues to be weak. European services PMI fell to 48.4 (contracting), banks continue to tighten lending standards and consumer confidence was lower than expected. ECB's Lagarde continues to push back market pricing of rate cuts – saying they are likely in the European summer whilst the market is pricing in April cuts.

MSCI China was down 10.5% in January as the market digested continued property market weakness and incremental stimulus measures to try and turn investor sentiment. Broadly in December, fixed asset investments and factory output were better – whilst retail sales were slow and financing, home prices and sales were lower month on month. Chinese GDP in Q4 was lighter than expected, growing 1% QoQ from 1.5% in Q3. In late January, China cut the reserve requirement ratio 50bps in a surprise move which injected up to \$1trn yuan into the economy. Policies were also announced to support real estate developers by broadening the use of new commercial loans.

Fund details

Feature	Information			
APIR code	BFL3306AU			
Investment manager	4D Infrastructure			
Portfolio manager	Sarah Shaw			
Reporting currency	A\$ Hedged			
Recommended investment period	Five years			
Cash limit	10%			
No. of securities	35			
Application/redemption price (AUD) ⁵	0.9977/0.9937			
Distribution frequency	Quarterly			
Management fees and costs ⁶	1.00% p.a. (including GST)			
Performance fee ⁷	10.25% p.a. (including GST)			
Buy/sell spread	+/- 0.20%			
Minimum investment (AUD)	25,000			

How to invest

The Fund is open to investors directly via the PDS (available on our <u>website</u>) or the following platforms. Visit <u>How to invest</u> to find out more.

Platforms

AMP North

BT Asgard (Panorama)

CFS (FirstWrap)

Dash

Hub24 (Super, IDPS)

Macquarie Wrap (IDPS,
Super)

Netwealth (Super Service,
Wrap Service)

Praemium (Super, Wealth)

Get in touch



4Dinfra.com



client.experience@bennelongfunds.com



1800 895 388 (AU) or 0800 442 304 (NZ)

- 1 OECD G7 Inflation Index + 5.5%.
- 2 Inception date is 1 August 2022.
- 3 The reference index is the FTSE Global Core Infrastructure 50/50 Net Total Return (Hedged). This is provided as an indictive comparison only and is not the Fund Benchmark.
- 4 The reference index is the S&P Global Infra Net Total Return (Hedged). This is provided as an indictive comparison only and is not the Fund Benchmark.
- 5 All unit prices carry a distribution entitlement.
- 6 Management fees and costs consist of annual management fee rate and capped recoverable expenses. For a detailed split of the fees and costs, please refer to the fund(s) PDS.
- 7 Performance fee is 10.25% (including GST net of reduced input tax credits) of any amount by which the investment return is greater than the return of the benchmark (OECD G7 inflation index + 5.5% per annum). All values are in Australian dollars.

This information is issued by Bennelong Funds Management Ltd (ABN 39 111 214 085, AFSL 296806) (BFML) in relation to the 4D Global Infrastructure Fund (AUD Hedged). The Fund is managed by 4D Infrastructure, a Bennelong boutique. This is general information only, and does not constitute financial, tax or legal advice or an offer or solicitation to subscribe for units in any fund of which BFML is the Trustee or Responsible Entity (Bennelong Fund). This information has been prepared without taking account of your objectives, financial situation or needs. Before acting on the information or deciding whether to acquire or hold a product, you should consider the appropriateness of the information based on your own objectives, financial situation or needs or consult a professional adviser. You should also consider the relevant Information Memorandum (IM) and or Product Disclosure Statement (PDS) which is available on the BFML website, bennelongfunds.com, or by phoning 1800 895 388 (AU) or 0800 442 304 (NZ). Information about the Target Market Determinations (TMDs) for the Bennelong Funds is available on the BFML website. BFML may receive management and or performance fees from the Bennelong Funds, details of which are also set out in the current IM and or PDS. BFML and the Bennelong Funds, their affiliates and associates accept no liability for any inaccurate, incomplete or omitted information of any kind or any losses caused by using this information. All investments carry risks. There can be no assurance that any Bennelong Fund will achieve its targeted rate of return and no guarantee against loss resulting from an investment in any Bennelong Fund. Past fund performance is not indicative of future performance. Information is current as at the date of this document. 4D Infrastructure Pty Ltd (ABN 26 604 979 259) is a Corporate Authorised Representative of BFML